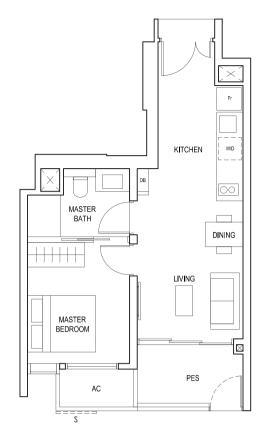
TYPE (1)al

#01-05 45 sq m



S - FULL HEIGHT ALUMINIUM PERFORATED SCREEN

TYPE (1)a

#02-05 to #18-05 45 sq m



FULL HEIGHT ALUMINIUM PERFORATED SCREEN LOCATED AT LEVELS: \$1 - #03, #05, #07, #09, #11, #13, #15 & #17 \$2 - #02, #04, #06, #08, #10, #12, #14, #16 & #18

LEGEND:
Fr - FRIDGE DB - DISTRIBUTION BOARD W/D - WASHER CUM DRYER
AC - AIRCON LEDGE PES - PRIVATE ENCLOSED SPACE RC - REINFORCED CONCRETE LEDGE

* AREA INCLUDES AIRCON (AC) LEDGE, BALCONY AND PRIVATE ENCLOSED SPACE (PES).

* THE BALCONY/PRIVATE ENCLOSED SPACE (PES) SHALL NOT BE ENCLOSED UNLESS WITH THE APPROVED BALCONY/PES SCREEN. FOR AN ILLUSTRATION OF THE APPROVED BALCONY/PES SCREEN, PLEASE REFER TO THE DIAGRAM ANNEXED HERETO AS "ANNEXURE 1".

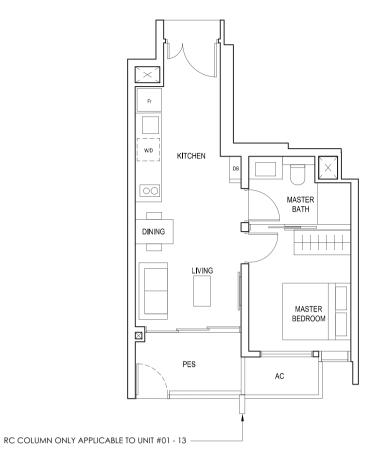






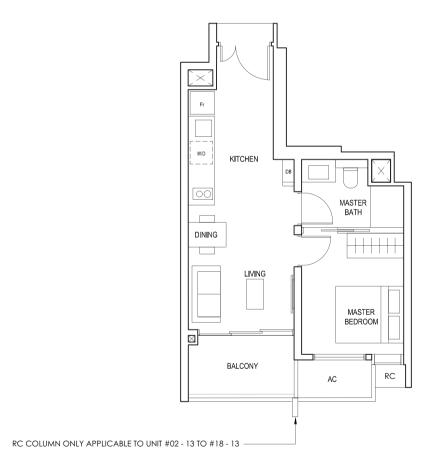
ТҮРЕ (1)Ы

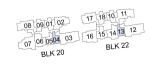
#01-04 #01-13 44 sq m



ТҮРЕ (1)Ь

#02-04 to #18-04 #02-13 to #18-13 44 sq m





BLK 28 BLK 26 BLK 30 30 31 32 33 27 24 23 20 29 28 35 34 26 25 22 21

LEGEND:
Fr - FRIDGE DB - DISTRIBUTION BOARD W/D - WASHER CUM DRYER
AC - AIRCON LEDGE PES - PRIVATE ENCLOSED SPACE RC - REINFORCED CONCRETE LEDGE





^{*} AREA INCLUDES AIRCON (AC) LEDGE, BALCONY AND PRIVATE ENCLOSED SPACE (PES).

* THE BALCONY/PRIVATE ENCLOSED SPACE (PES) SHALL NOT BE ENCLOSED UNLESS WITH THE APPROVED BALCONY/PES SCREEN. FOR AN ILLUSTRATION OF THE APPROVED BALCONY/PES SCREEN, PLEASE REFER TO THE DIAGRAM ANNEXED HERETO AS "ANNEXURE 1".

TYPE (1)cl

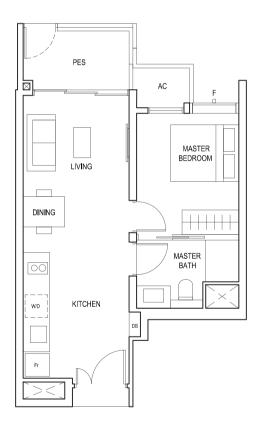
#01-32 48 sq m



F - FULL HEIGHT ALUMINIUM FIN

TYPE (1)d1

#05-09 #05-18 46 sq m



08 09 01 02 07 06 0504 03 16 15 14 13 12 BLK 20

BLK 28 BLK 26 BLK 30 30 31 32 33 27 24 23 20 29 28 35 34 26 25 22 21

F - FULL HEIGHT ALUMINIUM FIN

LEGEND: Fr - FRIDGE DB - DISTRIBUTION BOARD W/D - WASHER CUM DRYER AC - AIRCON LEDGE PES - PRIVATE ENCLOSED SPACE

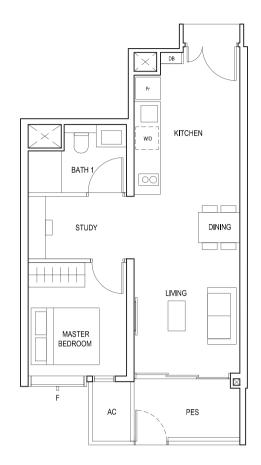




(with Study)

TYPE (1+1)a1

#01-06 52 sq m

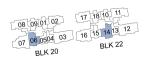


F - FULL HEIGHT ALUMINIUM FIN



ТҮРЕ (1+1)Ы

#01-14 53 sq m



BLK 30 BLK 28 BLK 26 30 31 32 33 27 24 23 20 29 28 35 34 26 25 22 21

S - FULL HEIGHT ALUMINIUM PERFORATED SCREEN

F - FULL HEIGHT ALUMINIUM FIN

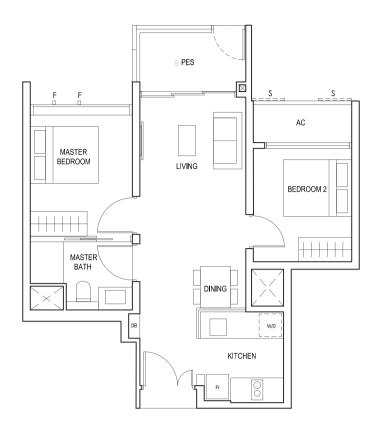
LEGEND: Fr - FRIDGE DB - DISTRIBUTION BOARD W/D - WASHER CUM DRYER AC - AIRCON LEDGE PES - PRIVATE ENCLOSED SPACE





TYPE (2)al

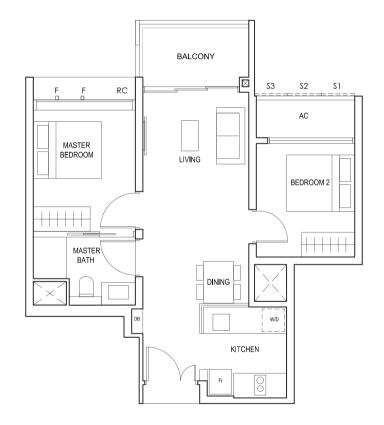
#05-01 #05-10 60 sq m



- S FULL HEIGHT ALUMINIUM PERFORATED SCREEN F FULL HEIGHT ALUMINIUM FIN

TYPE (2)a

#06-01 to #18-01 #06-10 to #18-10 60 sq m



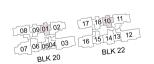
FULL HEIGHT ALUMINIUM PERFORATED SCREEN LOCATED AT LEVELS:

\$1 - #06, #07, #09, #10, #11, #13, #14, #15, #17 & #18
\$2 - #06, #08, #10, #12, #14, #16 & #18
\$3 - #07, #08, #09, #11, #12, #13, #15, #16 & #17

F - FULL HEIGHT ALUMINIUM FIN

LEGEND:
Fr - FRIDGE DB - DISTRIBUTION BOARD W/D - WASHER CUM DRYER
AC - AIRCON LEDGE PES - PRIVATE ENCLOSED SPACE RC - REINFORCED CONCRETE LEDGE

* AREA INCLUDES AIRCON (AC) LEDGE, BALCONY AND PRIVATE ENCLOSED SPACE (PES).
* THE BALCONY/PRIVATE ENCLOSED SPACE (PES) SHALL NOT BE ENCLOSED UNLESS WITH THE APPROVED BALCONY/PES
**SCREEN. FOR AN ILLUSTRATION OF THE APPROVED BALCONY/PES SCREEN, PLEASE REFER TO THE DIAGRAM ANNEXED
**HERETO AS "ANNEXURE 1".







TYPE (2)a

#06-09 to #18-09 #06-18 to #18-18 60 sq m



FULL HEIGHT ALUMINIUM PERFORATED SCREEN LOCATED AT LEVELS:

- \$1 #06, #07, #09, #10, #11, #13, #14, #15, #17 & #18 \$2 #06, #08, #10, #12, #14, #16 & #18 \$3 #07, #08, #09, #11, #12, #13, #15, #16 & #17

F - FULL HEIGHT ALUMINIUM FIN



ТҮРЕ (2)Ь

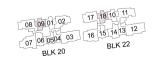
#03-28 to #17-28 60 sq m

FULL HEIGHT ALUMINIUM PERFORATED SCREEN LOCATED AT LEVELS:

- \$1 #03, #05, #06, #07, #09, #10, #11, #13, #14, #15 & #17
 \$2 #04, #06, #08, #10, #12, #14 & #16
 \$3 #03, #04, #05, #07, #08, #09, #11, #12, #13, #15, #16 & #17
- F FULL HEIGHT ALUMINIUM FIN

LEGEND: Fr - FRIDGE DB - DISTRIBUTION BOARD W/D - WASHER CUM DRYER AC - AIRCON LEDGE RC - REINFORCED CONCRETE LEDGE

* AREA INCLUDES AIRCON (AC) LEDGE, BALCONY AND PRIVATE ENCLOSED SPACE (PES).
* THE BALCONY/PRIVATE ENCLOSED SPACE (PES) SHALL NOT BE ENCLOSED UNLESS WITH THE APPROVED BALCONY/PES SCREEN. FOR AN ILLUSTRATION OF THE APPROVED BALCONY/PES SCREEN, PLEASE REFER TO THE DIAGRAM ANNEXED HERETO AS "ANNEXURE 1".

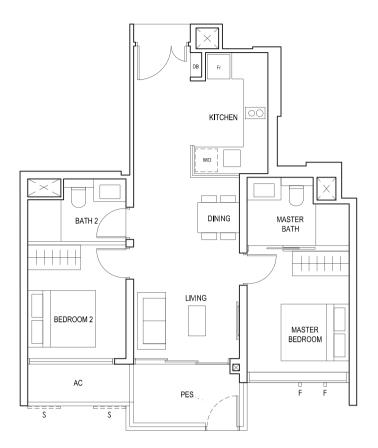






TYPE (2P)al

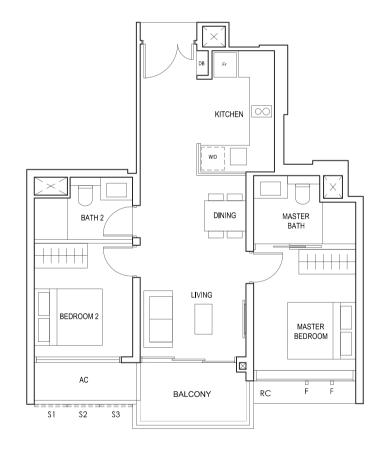
#01-15 65 sq m



- S FULL HEIGHT ALUMINIUM PERFORATED SCREEN F FULL HEIGHT ALUMINIUM FIN

TYPE (2P)a

#02-15 to #18-15 65 sq m

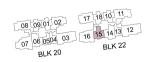


FULL HEIGHT ALUMINIUM PERFORATED SCREEN LOCATED AT LEVELS: \$1 - #02, #03, #05, #06, #07, #09, #10, #11, #13, #14, #15, #17 & #18 \$2 - #02, #04, #06, #08, #10, #12, #14, #16 & #18 \$3 - #03, #04, #05, #07, #08, #09, #11, #12, #13, #15, #16, #17

F - FULL HEIGHT ALUMINIUM FIN

LEGEND:
Fr - FRIDGE DB - DISTRIBUTION BOARD W/D - WASHER CUM DRYER
AC - AIRCON LEDGE PES - PRIVATE ENCLOSED SPACE RC - REINFORCED CONCRETE LEDGE

* AREA INCLUDES AIRCON (AC) LEDGE, BALCONY AND PRIVATE ENCLOSED SPACE (PES).
* THE BALCONY/PRIVATE ENCLOSED SPACE (PES) SHALL NOT BE ENCLOSED UNLESS WITH THE APPROVED BALCONY/PES
**SCREEN. FOR AN ILLUSTRATION OF THE APPROVED BALCONY/PES SCREEN, PLEASE REFER TO THE DIAGRAM ANNEXED
**HERETO AS "ANNEXURE 1".

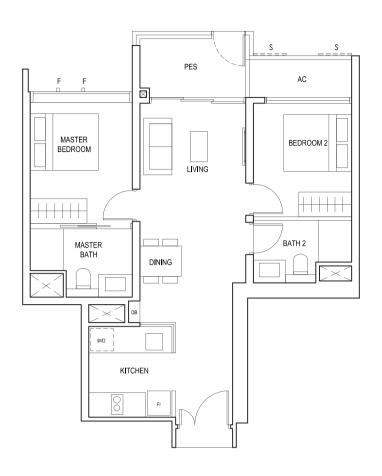




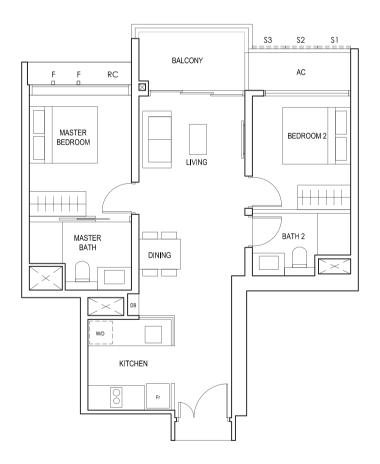


ТҮРЕ (2Р)Ы

#01-31 66 sq m



- S FULL HEIGHT ALUMINIUM PERFORATED SCREEN
- F FULL HEIGHT ALUMINIUM FIN



TYPE (2P)b

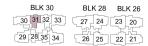
#02-31 to #18-31 66 sq m

FULL HEIGHT ALUMINIUM PERFORATED SCREEN LOCATED AT LEVELS: \$1 - #02, #03, #05, #06, #07, #09, #10, #11, #13, #14, #15, #17 & #18 \$2 - #02, #04, #06, #08, #10, #12, #14, #16 & #18 \$3 - #03, #04, #05, #07, #08, #09, #11, #12, #13, #15, #16, #17

F - FULL HEIGHT ALUMINIUM FIN

LEGEND:
Fr - FRIDGE DB - DISTRIBUTION BOARD W/D - WASHER CUM DRYER
AC - AIRCON LEDGE PES - PRIVATE ENCLOSED SPACE RC - REINFORCED CONCRETE LEDGE



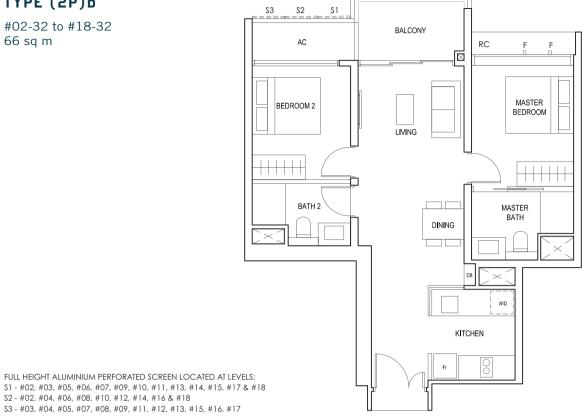






TYPE (2P)b

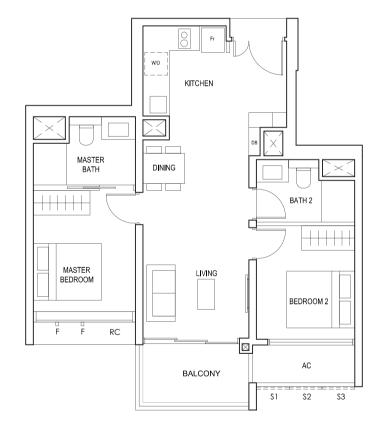
#02-32 to #18-32 66 sq m



F - FULL HEIGHT ALUMINIUM FIN

TYPE (2P)c

#03-35 to #17-35 65 sq m

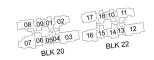


FULL HEIGHT ALUMINIUM PERFORATED SCREEN LOCATED AT LEVELS:

\$1 - #03, #05, #06, #07, #09, #10, #11, #13, #14, #15 & #17
\$2 - #04, #06, #08, #10, #12, #14 & #16
\$3 - #03, #04, #05, #07, #08, #09, #11, #12, #13, #15, #16, #17

F - FULL HEIGHT ALUMINIUM FIN

LEGEND: Fr - FRIDGE DB - DISTRIBUTION BOARD W/D - WASHER CUM DRYER AC - AIRCON LEDGE RC - REINFORCED CONCRETE LEDGE





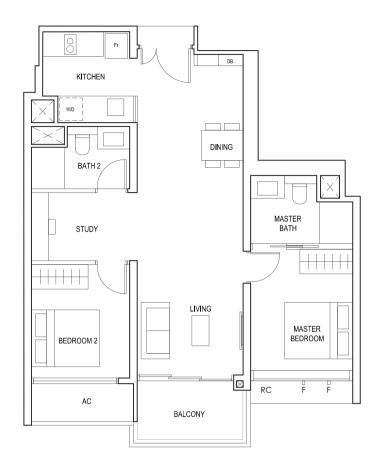




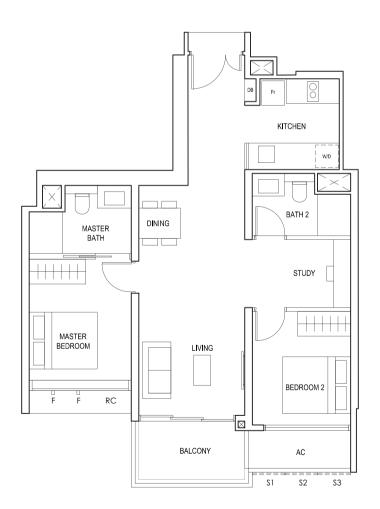
(with Study)

TYPE (2+1)a

#02-06 to #18-06 75 sq m



F - FULL HEIGHT ALUMINIUM FIN



TYPE (2+1)b

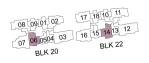
#02-14 to #18-14 74 sq m

FULL HEIGHT ALUMINIUM PERFORATED SCREEN LOCATED AT LEVELS: \$1 - #02, #03, #05, #06, #07, #09, #10, #11, #13, #14, #15, #17 & #18 \$2 - #02, #04, #06, #08, #10, #12, #14, #16 & #18 \$3 - #03, #04, #05, #07, #08, #09, #11, #12, #13, #15, #16, #17

F - FULL HEIGHT ALUMINIUM FIN

LEGEND: Fr - FRIDGE DB - DISTRIBUTION BOARD W/D - WASHER CUM DRYER AC - AIRCON LEDGE RC - REINFORCED CONCRETE LEDGE

* AREA INCLUDES AIRCON (AC) LEDGE, BALCONY AND PRIVATE ENCLOSED SPACE (PES).
* THE BALCONY/PRIVATE ENCLOSED SPACE (PES) SHALL NOT BE ENCLOSED UNLESS WITH THE APPROVED BALCONY/PES
**SCREEN. FOR AN ILLUSTRATION OF THE APPROVED BALCONY/PES SCREEN, PLEASE REFER TO THE DIAGRAM ANNEXED
**HERETO AS "ANNEXURE 1".

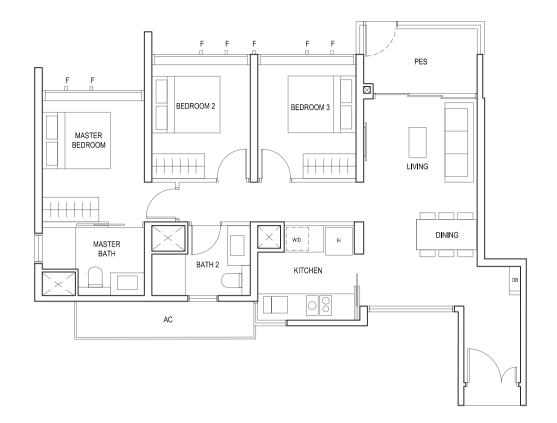






TYPE (3)al

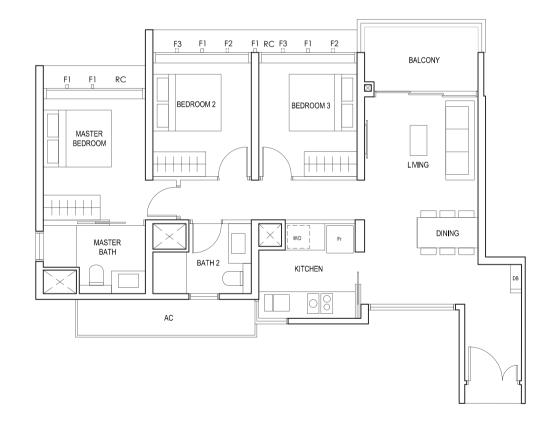
#05-17 87 sq m



F - FULL HEIGHT ALUMINIUM FIN

TYPE (3)a

#06-17 to #18-17 87 sq m



FULL HEIGHT ALUMINIUM FIN LOCATED AT LEVELS:

F1 - #06 to #18 F2 - #06, #09, #10, #13, #14, #17 & #18 F3 - #07, #08, #11, #12, #15 & #16

LEGEND:
Fr - FRIDGE DB - DISTRIBUTION BOARD W/D - WASHER CUM DRYER
AC - AIRCON LEDGE PES - PRIVATE ENCLOSED SPACE RC - REINFORCED CONCRETE LEDGE

* AREA INCLUDES AIRCON (AC) LEDGE, BALCONY AND PRIVATE ENCLOSED SPACE (PES).

* THE BALCONY/PRIVATE ENCLOSED SPACE (PES) SHALL NOT BE ENCLOSED UNLESS WITH THE APPROVED BALCONY/PES SCREEN. FOR AN ILLUSTRATION OF THE APPROVED BALCONY/PES SCREEN, PLEASE REFER TO THE DIAGRAM ANNEXED HERETO AS "ANNEXURE 1".

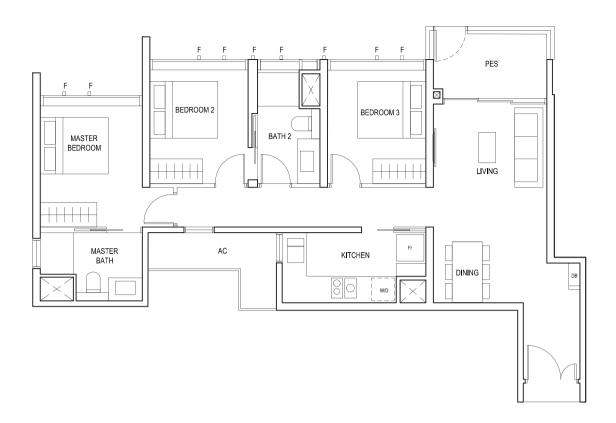




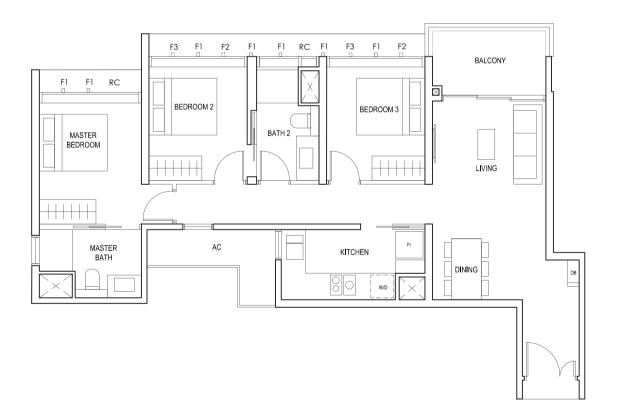


TYPE (3)b1

#05-08 89 sq m



F - FULL HEIGHT ALUMINIUM FIN



ТҮРЕ (3)Ь

#06-08 to #18-08 89 sq m

FULL HEIGHT ALUMINIUM FIN LOCATED AT LEVELS:

F1 - #06 to #18 F2 - #06, #09, #10, #13, #14, #17 & #18 F3 - #07, #08, #11, #12, #15 & #16

LEGEND:
Fr - FRIDGE DB - DISTRIBUTION BOARD W/D - WASHER CUM DRYER
AC - AIRCON LEDGE PES - PRIVATE ENCLOSED SPACE RC - REINFORCED CONCRETE LEDGE

* AREA INCLUDES AIRCON (AC) LEDGE, BALCONY AND PRIVATE ENCLOSED SPACE (PES).

* THE BALCONY/PRIVATE ENCLOSED SPACE (PES) SHALL NOT BE ENCLOSED UNLESS WITH THE APPROVED BALCONY/PES SCREEN. FOR AN ILLUSTRATION OF THE APPROVED BALCONY/PES SCREEN, PLEASE REFER TO THE DIAGRAM ANNEXED HERETO AS "ANNEXURE 1".

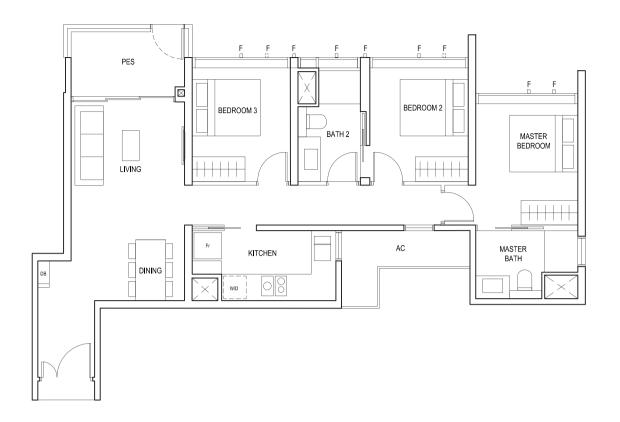






ТҮРЕ (3)Ы

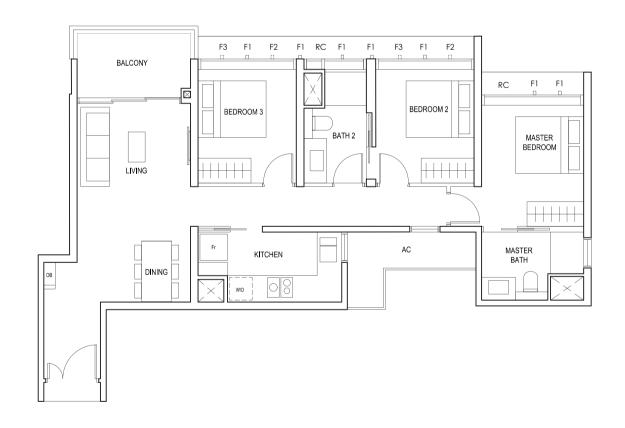
#05-11 89 sq m



F - FULL HEIGHT ALUMINIUM FIN

TYPE (3)b

#06-11 to #18-11 89 sq m



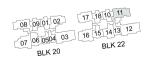
FULL HEIGHT ALUMINIUM FIN LOCATED AT LEVELS:

F1 - #06 to #18 F2 - #06, #09, #10, #13, #14, #17 & #18 F3 - #07, #08, #11, #12, #15 & #16

LEGEND:
Fr - FRIDGE DB - DISTRIBUTION BOARD W/D - WASHER CUM DRYER
AC - AIRCON LEDGE PES - PRIVATE ENCLOSED SPACE RC - REINFORCED CONCRETE LEDGE

* AREA INCLUDES AIRCON (AC) LEDGE, BALCONY AND PRIVATE ENCLOSED SPACE (PES).

* THE BALCONY/PRIVATE ENCLOSED SPACE (PES) SHALL NOT BE ENCLOSED UNLESS WITH THE APPROVED BALCONY/PES SCREEN. FOR AN ILLUSTRATION OF THE APPROVED BALCONY/PES SCREEN, PLEASE REFER TO THE DIAGRAM ANNEXED HERETO AS "ANNEXURE 1".





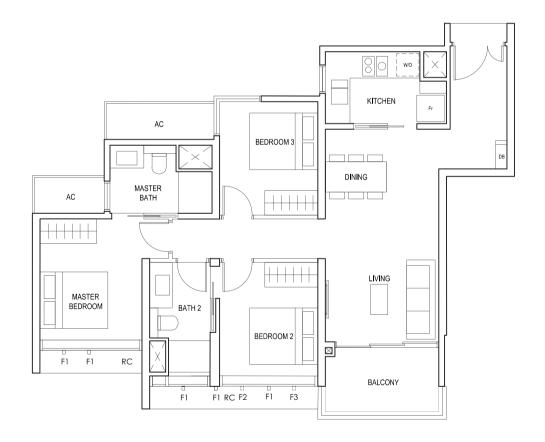


TYPE (3)c #03-30 to #18-30 91 sq m



FULL HEIGHT ALUMINIUM FIN LOCATED AT LEVELS:

F1 - #03 to #18 F2 - #05, #06, #09, #10, #13, #14, #17 & #18 F3 - #03, #04, #07, #08, #11, #12, #15 & #16



TYPE (3)e

#03-29 to #17-29 87 sq m

FULL HEIGHT ALUMINIUM FIN LOCATED AT LEVELS:

F1 - #03 to #17 F2 - #05, #06, #09, #10, #13, #14 & #17 F3 - #03, #04, #07, #08, #11, #12, #15 & #16

LEGEND: Fr - FRIDGE DB - DISTRIBUTION BOARD W/D - WASHER CUM DRYER AC - AIRCON LEDGE RC - REINFORCED CONCRETE LEDGE

* AREA INCLUDES AIRCON (AC) LEDGE, BALCONY AND PRIVATE ENCLOSED SPACE (PES).
* THE BALCONY/PRIVATE ENCLOSED SPACE (PES) SHALL NOT BE ENCLOSED UNLESS WITH THE APPROVED BALCONY/PES
**SCREEN. FOR AN ILLUSTRATION OF THE APPROVED BALCONY/PES SCREEN, PLEASE REFER TO THE DIAGRAM ANNEXED
**HERETO AS "ANNEXURE 1".

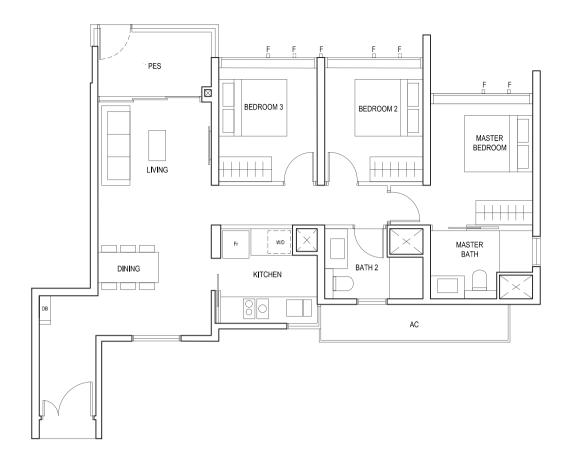






TYPE (3)d1

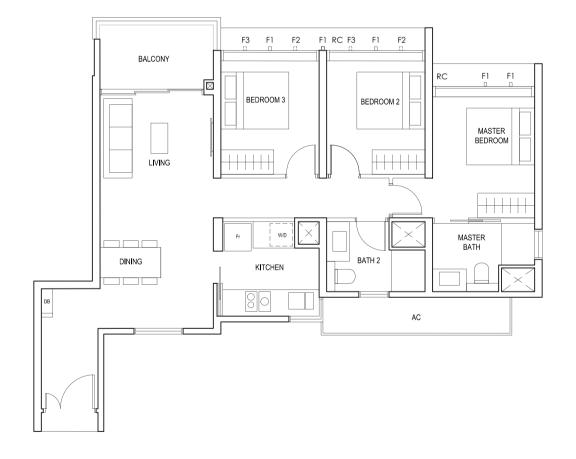
#01-33 90 sq m



F - FULL HEIGHT ALUMINIUM FIN

TYPE (3)d

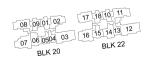
#02-33 to #18-33 90 sq m

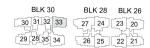


FULL HEIGHT ALUMINIUM FIN LOCATED AT LEVELS:

F1 - #02 to #18 F2 - #02, #05, #06, #09, #10, #13, #14, #17 & #18 F3 - #03, #04, #07, #08, #11, #12, #15 & #16

LEGEND:
Fr - FRIDGE DB - DISTRIBUTION BOARD W/D - WASHER CUM DRYER
AC - AIRCON LEDGE PES - PRIVATE ENCLOSED SPACE RC - REINFORCED CONCRETE LEDGE









TYPE (3)fl

#05-02 88 sq m



F - FULL HEIGHT ALUMINIUM FIN



TYPE (3)f #06-02 to #18-02

88 sq m

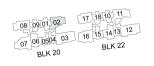
FULL HEIGHT ALUMINIUM FIN LOCATED AT LEVELS:

F1 - #06 to #18 F2 - #06, #09, #10, #13, #14, #17 & #18 F3 - #07, #08, #11, #12, #15 & #16

LEGEND:
Fr - FRIDGE DB - DISTRIBUTION BOARD W/D - WASHER CUM DRYER
AC - AIRCON LEDGE PES - PRIVATE ENCLOSED SPACE RC - REINFORCED CONCRETE LEDGE

* AREA INCLUDES AIRCON (AC) LEDGE, BALCONY AND PRIVATE ENCLOSED SPACE (PES).

* THE BALCONY/PRIVATE ENCLOSED SPACE (PES) SHALL NOT BE ENCLOSED UNLESS WITH THE APPROVED BALCONY/PES SCREEN. FOR AN ILLUSTRATION OF THE APPROVED BALCONY/PES SCREEN, PLEASE REFER TO THE DIAGRAM ANNEXED HERETO AS "ANNEXURE 1".

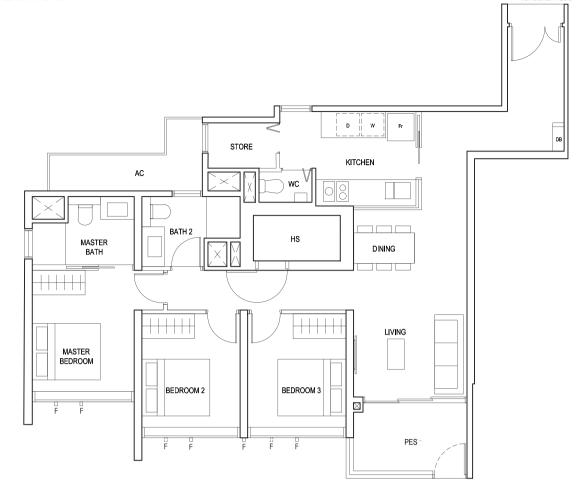






TYPE (3Y)al

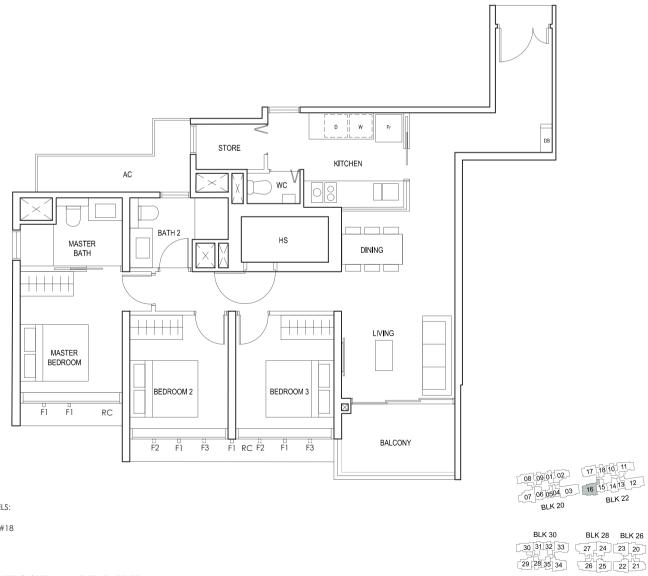
#01-16 102 sq m



F - FULL HEIGHT ALUMINIUM FIN

TYPE (3Y)a

#02-16 to #18-16 102 sq m



FULL HEIGHT ALUMINIUM FIN LOCATED AT LEVELS:

F1 - #02 to #18 F2 - #02, #05, #06, #09, #10, #13, #14, #17 & #18 F3 - #03, #04, #07, #08, #11, #12, #15 & #16

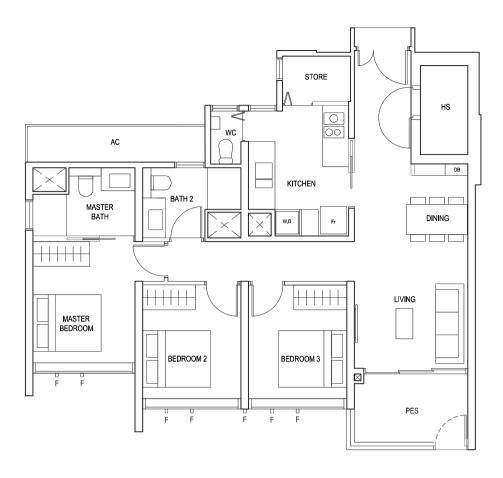
LEGEND:
Fr - FRIDGE DB - DISTRIBUTION BOARD WC - WATER CLOSET W - WASHER D - DRYER
AC - AIRCON LEDGE PES - PRIVATE ENCLOSED SPACE RC - REINFORCED CONCRETE LEDGE HS - HOUSEHOLD SHELTER





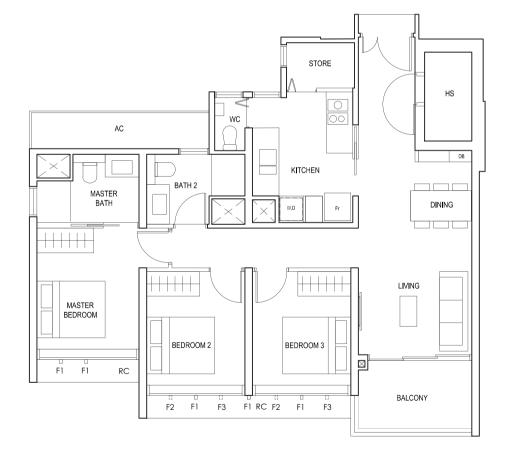
ТҮРЕ (ЗҮ)Ы

#01-22 98 sq m



F - FULL HEIGHT ALUMINIUM FIN

ТҮРЕ (ЗҮ)Ь #02-22 to #18-22 98 sq m

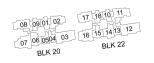


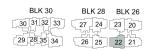
FULL HEIGHT ALUMINIUM FIN LOCATED AT LEVELS:

F1 - #02 to #18

F2 - #02, #05, #06, #09, #10, #13, #14, #17 & #18 F3 - #03, #04, #07, #08, #11, #12, #15 & #16

LEGEND:
Fr - FRIDGE DB - DISTRIBUTION BOARD WC - WATER CLOSET W - WASHER D - DRYER
AC - AIRCON LEDGE PES - PRIVATE ENCLOSED SPACE RC - REINFORCED CONCRETE LEDGE HS - HOUSEHOLD SHELTER



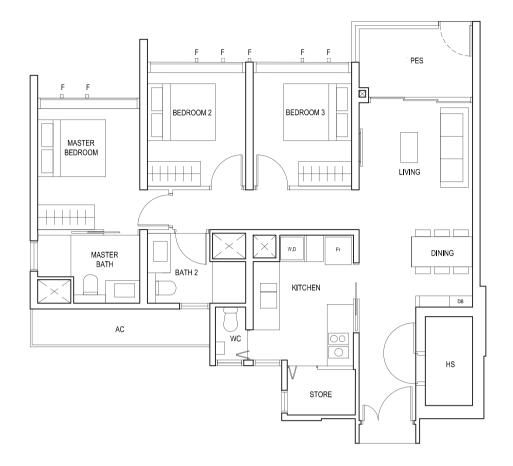






ТҮРЕ (ЗҮ)Ы

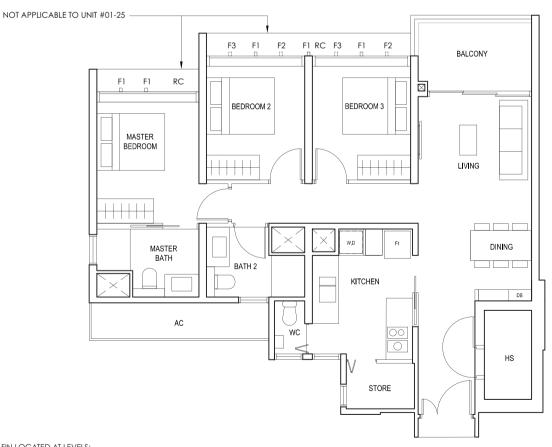
#01-23 98 sq m



F - FULL HEIGHT ALUMINIUM FIN

TYPE (3Y)b

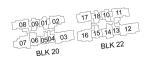
#02-23 to #18-23 #01-25 to #18-25 98 sq m

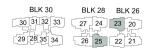


FULL HEIGHT ALUMINIUM FIN LOCATED AT LEVELS:

F1 - #01 to #18 F2 - #01, #02, #05, #06, #09, #10, #13, #14, #17 & #18 F3 - #03, #04, #07, #08, #11, #12, #15 & #16

LEGEND:
Fr - FRIDGE DB - DISTRIBUTION BOARD WC - WATER CLOSET W - WASHER D - DRYER
AC - AIRCON LEDGE PES - PRIVATE ENCLOSED SPACE RC - REINFORCED CONCRETE LEDGE HS - HOUSEHOLD SHELTER









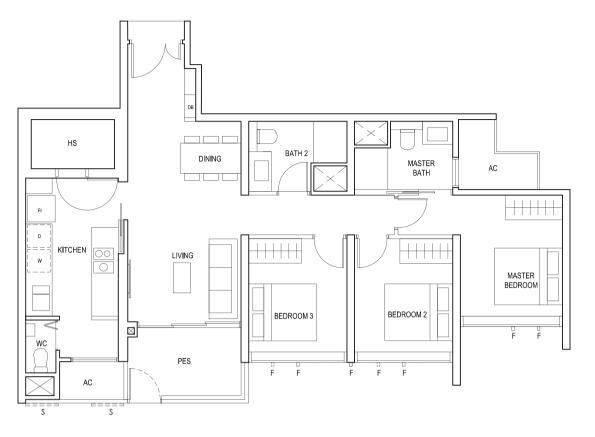
^{*} AREA INCLUDES AIRCON (AC) LEDGE, BALCONY AND PRIVATE ENCLOSED SPACE (PES).
* THE BALCONY/PRIVATE ENCLOSED SPACE (PES) SHALL NOT BE ENCLOSED UNLESS WITH THE APPROVED BALCONY/PES
**SCREEN. FOR AN ILLUSTRATION OF THE APPROVED BALCONY/PES SCREEN, PLEASE REFER TO THE DIAGRAM ANNEXED
**HERETO AS "ANNEXURE 1".



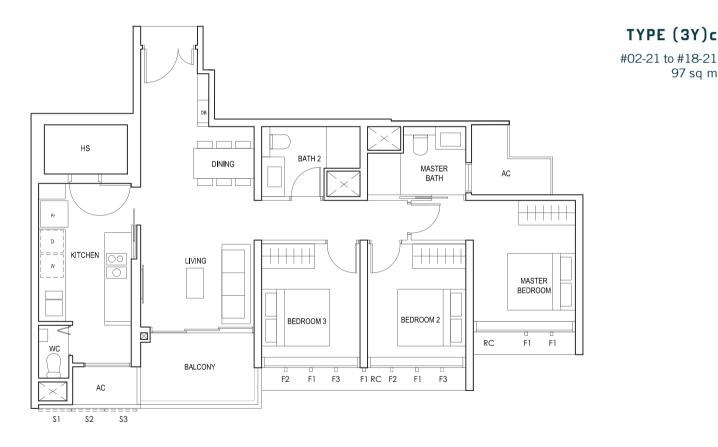
TYPE (3Y)c

97 sq m

#01-21 97 sq m



- S FULL HEIGHT ALUMINIUM PERFORATED SCREEN
- F FULL HEIGHT ALUMINIUM FIN



FULL HEIGHT ALUMINIUM PERFORATED SCREEN LOCATED AT LEVELS:

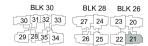
\$1 - #02, #03, #05, #06, #07, #09, #10, #11, #13, #14, #15, #17 & #18 \$2 - #02, #04, #06, #08, #10, #12, #14, #16 & #18 \$3 - #03, #04, #05, #07, #08, #09, #11, #12, #13, #15, #16, #17

FULL HEIGHT ALUMINIUM FIN LOCATED AT LEVELS:

F1 - #02 to #18 F2 - #02, #05, #06, #09, #10, #13, #14, #17 & #18 F3 - #03, #04, #07, #08, #11, #12, #15 & #16

LEGEND:
Fr - FRIDGE DB - DISTRIBUTION BOARD WC - WATER CLOSET W - WASHER D - DRYER
AC - AIRCON LEDGE PES - PRIVATE ENCLOSED SPACE RC - REINFORCED CONCRETE LEDGE HS - HOUSEHOLD SHELTER



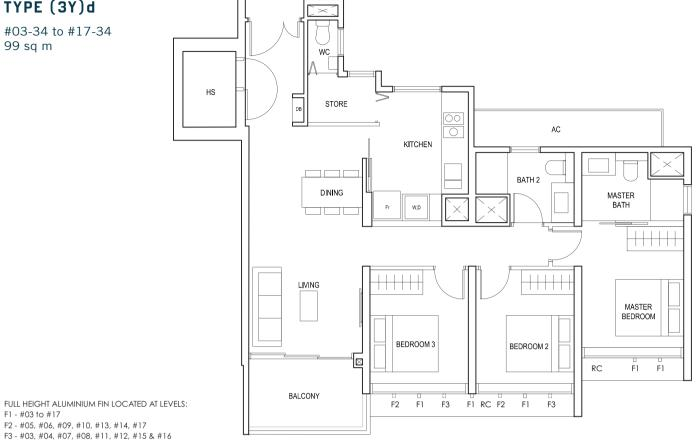






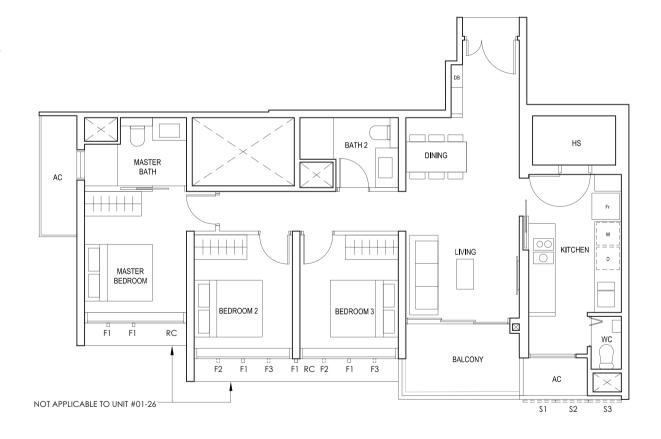
TYPE (3Y)d

#03-34 to #17-34 99 sq m



TYPE (3Y)e

#01-26 to #18-26 97 sq m



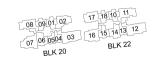
FULL HEIGHT ALUMINIUM PERFORATED SCREEN LOCATED AT LEVELS:

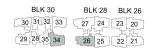
\$1 - #01, #02, #03, #05, #06, #07, #09, #10, #11, #13, #14, #15, #17 & #18
\$2 - #02, #04, #06, #08, #10, #12, #14, #16 & #18
\$3 - #01, #03, #04, #05, #07, #08, #09, #11, #12, #13, #15, #16, #17

FULL HEIGHT ALUMINIUM FIN LOCATED AT LEVELS:

F1 - #01 to #18 F2 - #01, #02, #05, #06, #09, #10, #13, #14, #17 & #18 F3 - #03, #04, #07, #08, #11, #12, #15 & #16

LEGEND:
Fr - FRIDGE DB - DISTRIBUTION BOARD WC - WATER CLOSET W - WASHER D - DRYER AC - AIRCON LEDGE RC - REINFORCED CONCRETE LEDGE HS - HOUSEHOLD SHELTER









^{*} AREA INCLUDES AIRCON (AC) LEDGE, BALCONY AND PRIVATE ENCLOSED SPACE (PES).
* THE BALCONY/PRIVATE ENCLOSED SPACE (PES) SHALL NOT BE ENCLOSED UNLESS WITH THE APPROVED BALCONY/PES
**SCREEN. FOR AN ILLUSTRATION OF THE APPROVED BALCONY/PES SCREEN, PLEASE REFER TO THE DIAGRAM ANNEXED
HERETO AS "ANNEXURE 1".

STORE KITCHEN AC BATH 2 MASTER BATH DINING AC LIVING MASTER BEDROOM 2 STUDY BEDROOM 3

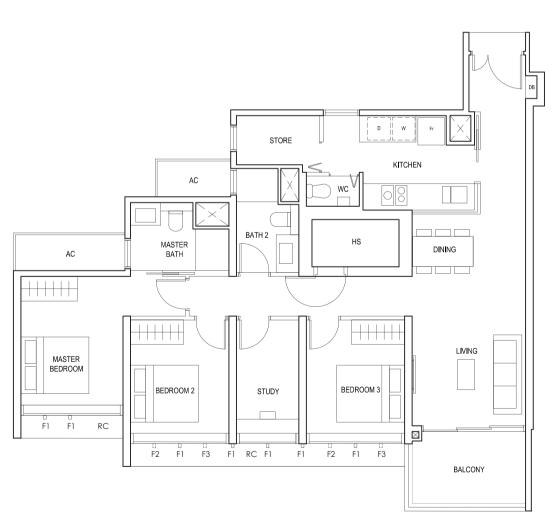
PES

3-BEDROOM

(with Study)

TYPE (3+1)a1

#01-07 110 sq m



TYPE (3+1)a

#02-07 to #18-07 110 sq m

FULL HEIGHT ALUMINIUM FIN LOCATED AT LEVELS:

F1 - #02 to #18

F2 - #02, #05, #06, #09, #10, #13, #14, #17 & #18 F3 - #03, #04, #07, #08, #11, #12, #15 & #16

F - FULL HEIGHT ALUMINIUM FIN

LEGEND:
Fr - FRIDGE DB - DISTRIBUTION BOARD WC - WATER CLOSET W - WASHER D - DRYER
AC - AIRCON LEDGE PES - PRIVATE ENCLOSED SPACE RC - REINFORCED CONCRETE LEDGE HS - HOUSEHOLD SHELTER

* AREA INCLUDES AIRCON (AC) LEDGE, BALCONY AND PRIVATE ENCLOSED SPACE (PES).
* THE BALCONY/PRIVATE ENCLOSED SPACE (PES) SHALL NOT BE ENCLOSED UNLESS WITH THE APPROVED BALCONY/PES
**SCREEN. FOR AN ILLUSTRATION OF THE APPROVED BALCONY/PES SCREEN, PLEASE REFER TO THE DIAGRAM ANNEXED
**HERETO AS "ANNEXURE 1".



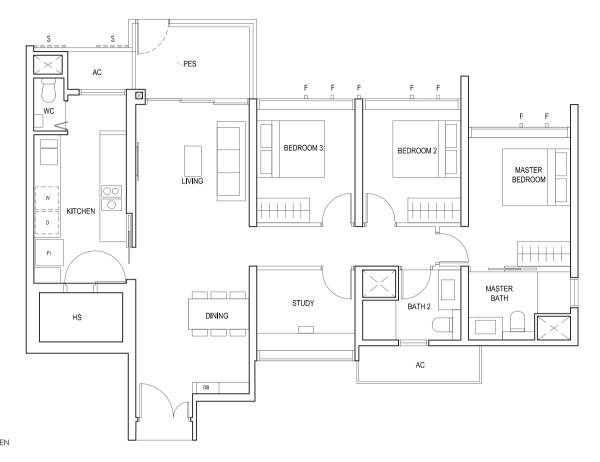




(with Study)

ТҮРЕ (3+1)Ы

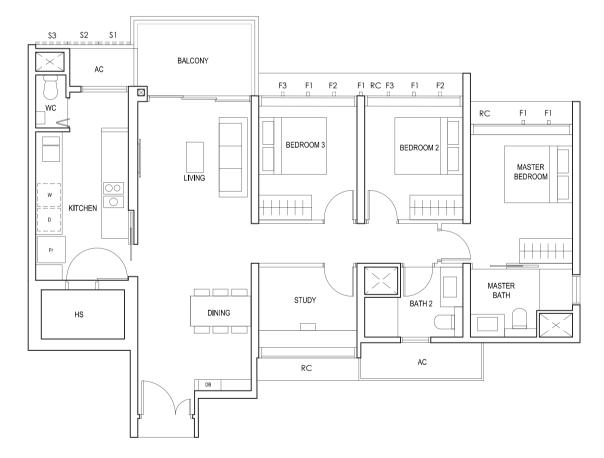
#01-20 110 sq m



- S FULL HEIGHT ALUMINIUM PERFORATED SCREEN
- F FULL HEIGHT ALUMINIUM FIN

TYPE (3+1)b

#02-20 to #18-20 110 sq m



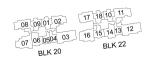
FULL HEIGHT ALUMINIUM PERFORATED SCREEN LOCATED AT LEVELS:

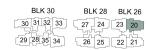
S1 - #02, #03, #05, #06, #07, #09, #10, #11, #13, #14, #15, #17 & #18 S2 - #02, #04, #06, #08, #10, #12, #14, #16 & #18 S3 - #03, #04, #05, #07, #08, #09, #11, #12, #13, #15, #16, #17

FULL HEIGHT ALUMINIUM FIN LOCATED AT LEVELS:

F1 - #02 to #18 F2 - #02, #05, #06, #09, #10, #13, #14, #17 & #18 F3 - #03, #04, #07, #08, #11, #12, #15 & #16

LEGEND:
Fr - FRIDGE DB - DISTRIBUTION BOARD WC - WATER CLOSET W - WASHER D - DRYER
AC - AIRCON LEDGE PES - PRIVATE ENCLOSED SPACE RC - REINFORCED CONCRETE LEDGE HS - HOUSEHOLD SHELTER





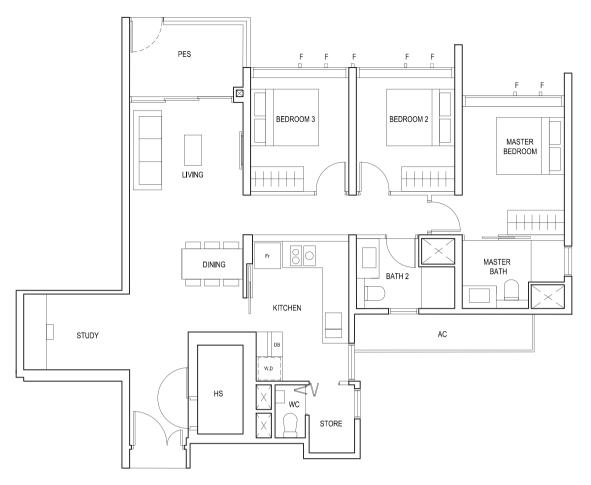




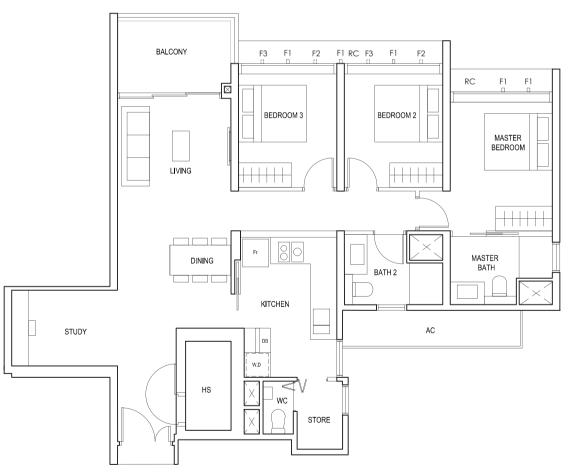
(with Study)

TYPE (3+1)c1

#01-24 109 sq m



F - FULL HEIGHT ALUMINIUM FIN



TYPE(3+1)c

#02-24 to #18-24 109 sq m

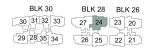
FULL HEIGHT ALUMINIUM FIN LOCATED AT LEVELS:

F1 - #02 to #18

F2 - #02, #05, #06, #09, #10, #13, #14, #17 & #18 F3 - #03, #04, #07, #08, #11, #12, #15 & #16

LEGEND:
Fr - FRIDGE DB - DISTRIBUTION BOARD WC - WATER CLOSET W - WASHER D - DRYER
AC - AIRCON LEDGE PES - PRIVATE ENCLOSED SPACE RC - REINFORCED CONCRETE LEDGE HS - HOUSEHOLD SHELTER



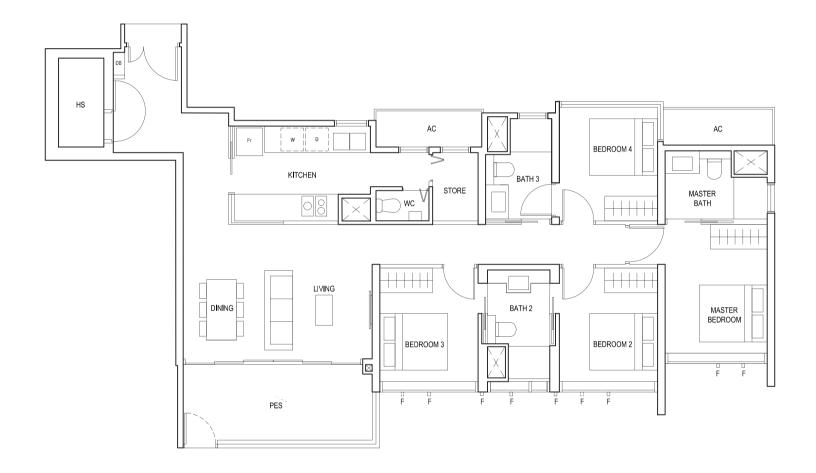


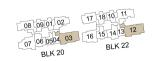




TYPE (4)al

#01-03 #01-12 129 sq m





BLK 28 BLK 26 BLK 30 30 31 32 33 27 24 23 20 29 28 35 34 26 25 22 21

F - FULL HEIGHT ALUMINIUM FIN

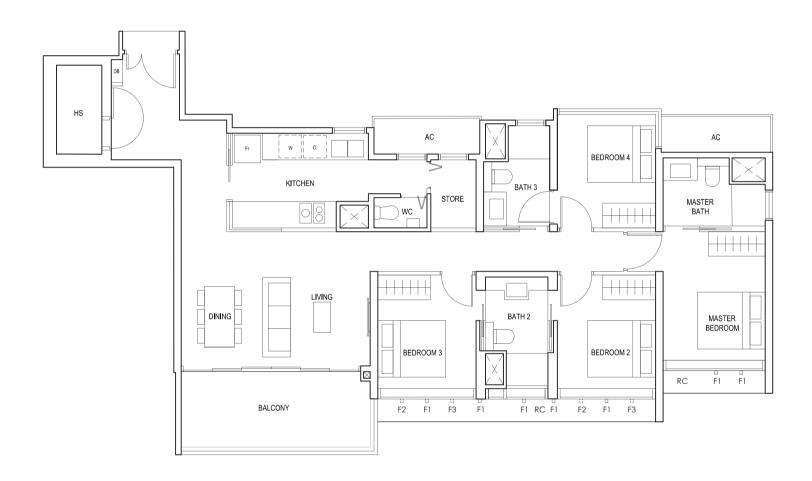
LEGEND:
Fr - FRIDGE DB - DISTRIBUTION BOARD WC - WATER CLOSET W - WASHER D - DRYER
AC - AIRCON LEDGE PES - PRIVATE ENCLOSED SPACE HS - HOUSEHOLD SHELTER





TYPE(4)a

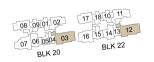
#02-03 to #18-03 #02-12 to #18-12 129 sq m



FULL HEIGHT ALUMINIUM FIN LOCATED AT LEVELS:

F1 - #02 to #18 F2 - #02, #05, #06, #09, #10, #13, #14, #17 & #18 F3 - #03, #04, #07, #08, #11, #12, #15 & #16

LEGEND:
Fr - FRIDGE DB - DISTRIBUTION BOARD WC - WATER CLOSET W - WASHER D - DRYER
AC - AIRCON LEDGE RC - REINFORCED CONCRETE LEDGE HS - HOUSEHOLD SHELTER



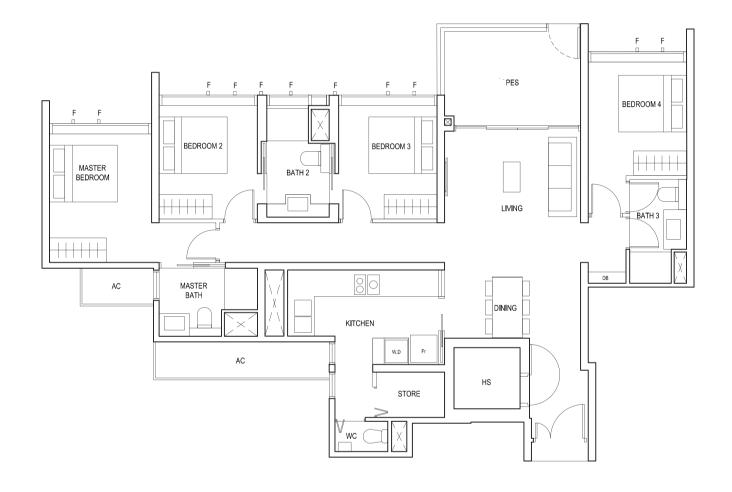






ТҮРЕ(4)Ы

#01-27 130 sq m





BLK 28 BLK 26 BLK 30 30 31 32 33 27 24 23 20 29 28 35 34 26 25 22 21

F - FULL HEIGHT ALUMINIUM FIN

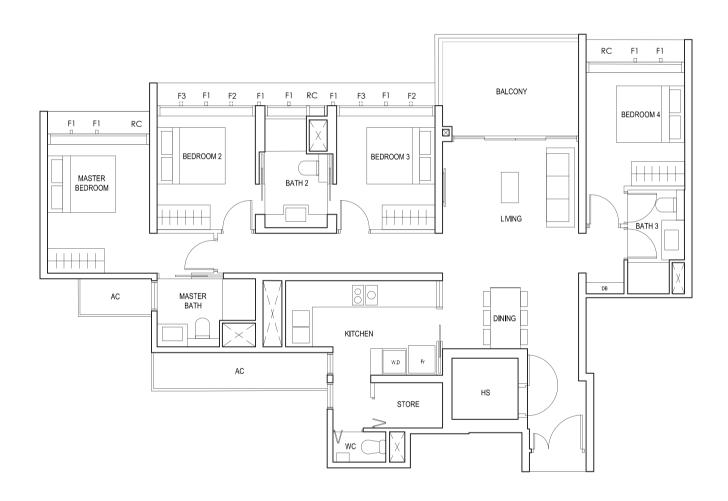
LEGEND:
Fr - FRIDGE DB - DISTRIBUTION BOARD WC - WATER CLOSET W - WASHER D - DRYER
AC - AIRCON LEDGE PES - PRIVATE ENCLOSED SPACE HS - HOUSEHOLD SHELTER





TYPE(4)b

#02-27 to #18-27 130 sq m



FULL HEIGHT ALUMINIUM FIN LOCATED AT LEVELS:

F1 - #02 to #18 F2 - #02, #05, #06, #09, #10, #13, #14, #17 & #18 F3 - #03, #04, #07, #08, #11, #12, #15 & #16

LEGEND:
Fr - FRIDGE DB - DISTRIBUTION BOARD WC - WATER CLOSET W - WASHER D - DRYER
AC - AIRCON LEDGE RC - REINFORCED CONCRETE LEDGE HS - HOUSEHOLD SHELTER

